Michigan

Institute of Museum and Library Services Funding Report: FY 2011 - 2016

The Institute of Museum and Library Services (IMLS) helps ensure that all Americans have access to museum, library, and information services. IMLS is an independent grantmaking agency and the primary source of federal support for the nation's approximately 123,000 libraries and 35,000 museums. The agency supports innovation, lifelong learning, and entrepreneurship, enabling museums and libraries to deliver services that make it possible for communities and individuals to thrive.

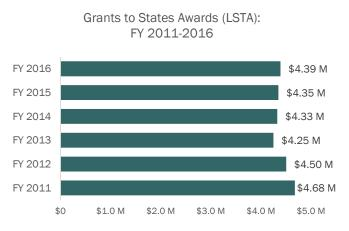
IMLS Investments

IMLS Investments: FY 2011-2016

	# Projects or Awards	Federal Funding	% of Federal \$	Non-Federal Contribution \$	Total \$
Grants to States, Libraries	82 *	\$26,501,066	76%	\$56,960,000 *	\$83,461,066
Competitive Awards to Museums & Libraries	101	\$8,517,527	24%	\$8,314,258	\$16,831,785
Total	183	\$35,018,593	100%	\$65,274,258	\$100,292,851

^{*} FY 2016 data for the Grants to States, Libraries count of projects and non-federal contribution are not yet available. Figures shown here only include FY 2011-2015.

Grants to State Library Administrative Agencies

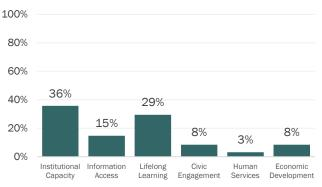


The Library Grants to States Program, supported by the Library Services and Technology Act (LSTA), is IMLS's largest program and provides grants to every state using a population-based formula. State Library Administrative Agencies (SLAAs) provide IMLS with a five-year plan and use subawards and statewide projects to improve library services.

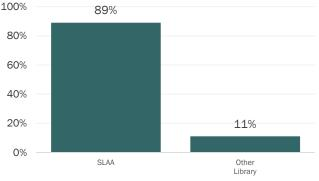
In FY 2014, IMLS's \$4.33 million grant to the SLAA leveraged approximately \$11.20 million in support from the state that year for library services through the SLAA.

Between FY 2013-2015, just over one-third of Michigan's projects aimed to improve libraries' institutional capacity, while 29 percent focused on improving patrons' lifelong learning, including formal education, general knowledge, and skills. Most (89%) of these projects were administered by the Michigan SLAA.





Michigan Grants to States Project Awards by Grantee Library Type: FY 2011-2015



% of projects administered at each type

% of projects that include the focus area (Not mutually exclusive, percentage may sum to greater than 100%.)

Competitive Awards to Museums and Libraries

IMLS administers competitive grant programs that help museums and libraries offer learning experiences, support community and civic engagement, care for collections, and provide digital access to content. More than \$8.5 million was awarded through 101 grants to libraries and museums in Michigan in FY 2011-2016.

Competitive Awards: FY 2011-2016

Sector	# of Awards	Federal \$	% of Federal \$	Non-Federal Contribution \$	Total \$
Libraries	62	\$5,284,006	62%	\$4,560,512	\$9,844,518
Museums	39	\$3,233,521	38%	\$3,753,746	\$6,987,267
Total	101	\$8,517,527	100%	\$8,314,258	\$16,831,785

All Organizations Receiving Competitive Awards

For details about each award, see the Awarded Grants Search at https://www.imls.gov/grants/awarded-grants

- American Museum of Magic—Marshall, MI
- Ann Arbor Hands-On Museum-Ann Arbor, MI
- Arab American National Museum—Dearborn, MI
- Bay Mills Indian Community—Brimley, MI
- Central Michigan University-Mount Pleasant, MI
- Charles H. Wright Museum of African American History— Detroit, MI
- County of Alpena—Alpena, MI
- Detroit Historical Museum—Detroit, MI
- Detroit Institute of Arts—Detroit, MI
- Detroit Zoo—Royal Oak, MI
- Grand Rapids Public Museum—Grand Rapids, MI
- Grand Traverse Band/Ottawa & Chippewa Indians—Suttons Bay, MI
- Grand Valley State College—Allendale, MI
- Gun Lake Tribe—Shelbyville, MI
- Hannahville Indian Community-Wilson, MI
- Henry Ford Museum—Dearborn, MI
- Keweenaw Bay Indian Community-Baraga, MI

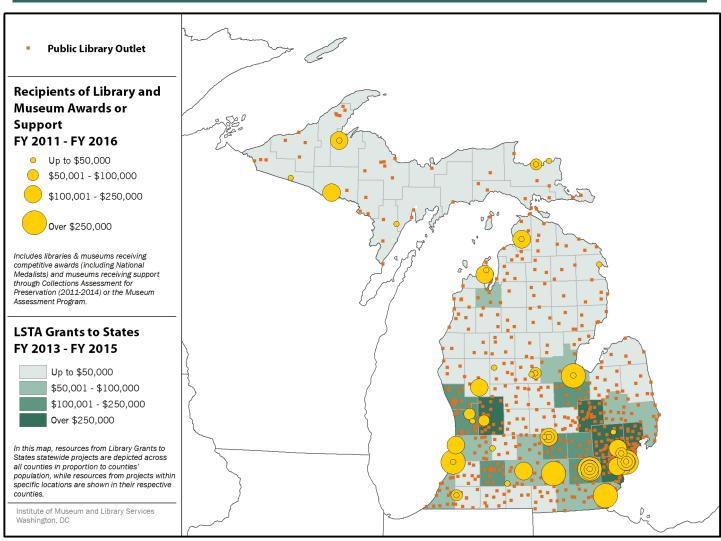
- Lac Vieux Desert Band of Lake Superior Chippe—Watersmeet, MI
- Little Traverse Bay Bands of Odawa Indians—Harbor Springs,
 MI
- Michigan Department of Natural Resources—Lansing, MI
- Michigan Science Center—Detroit, MI
- Michigan State University—East Lansing, MI
- Nottawaseppi Huron Band of Potawatomi—Fulton, MI
- Orion Township Public Library—Lake Orion, MI
- Pokagon Band of Potawatomi Indians—Dowagiac, MI
- Regents of the University of Michigan—Ann Arbor, MI
- Saginaw Chippewa Indian Tribe—Mount Pleasant, MI
- Saginaw Valley State University—University Center, MI
- Sault Ste. Marie Tribe of Chippewa—Sault Sainte Marie, MI
- University Corporation for Advanced Internet Development— Ann Arbor, MI
- Wayne State University, Sponsored Program Administration— Detroit, MI

Museum Assessment Programs

IMLS funds two museum assessment programs benefiting thousands of primarily small and medium-sized museums. First offered in 1981, the Museum Assessment Program (MAP) helps museums strengthen operations, plan for the future, and meet professional standards. The Collections Assessment for Preservation (CAP) program, initially launched in 1990, provides museums with an analysis of the condition of their collections and building systems to improve the long term care of these community resources. The Michigan museums participating in MAP or CAP since FY 2011 are:

- Birmingham Historical Museum & Park—Birmingham, MI
- Charles H. Wright Museum of African American History—Detroit, MI
- Coopersville Farm Museum—Coopersville, MI
- Detroit Children's Museum—Detroit, MI
- Ella Sharp Museum Association of Jackson—Jackson, MI
- Eyaawing Museum and Cultural Center—Peshawbestown, MI
- Grosse Pointe Historical Society—GrossePointeFarms, MI
- Iron County Historical and Museum Society-Caspian, MI
- Jim Crow Museum of Racist Memorabilia—Big Rapids, MI
 Kalamazoo Aviation History Museum (DBA Air Zoo)—Portage, MI
- Kalamazoo Institute of Arts—Kalamazoo, MI

- Liberty Hyde Bailey Museum—South Haven, MI
- Marshall M. Fredericks Sculpture Museum—University Center, MI
- Michigan Maritime Museum-South Haven, MI
- Michigan Women's Historical Center & Hall of Fame—Lansing, MI
- Monroe County Historical Museum—Monroe, MI
- Newaygo County Museum and Heritage Center—Newaygo, MI
- Saugatuck Douglas Historical Society—Douglas, MI
- University of Michigan Museum of Natural History—Ann Arbor, MI



Geographic Distribution of IMLS Funds in Michigan (see below heading "Data Tables" for underlying data)

Data Sources and Notes

- 1. IMLS Investments: Non-Federal Contribution figures for Grants to States based on yearly figures rounded to the nearest \$10,000. Federal funding data for "Grants to States, Libraries," are from the IMLS Applications and Awards Management System (AAMS). Data about number of projects for "Grants to States, Libraries" are from the State Program Report (SPR) system. "Non-Federal Contributions" for "Grants to States, Libraries" are as reported in state/territory Financial Status Reports (FSR) via hardcopy for FY 2011-2013 and in the SPR system for FY 2014-2015. Data about "Competitive Awards to Museums & Libraries" are from IMLS AAMS.
- 2. Grants to State Library Administrative Agencies (SLAA): "Grants to States Awards (LSTA)" data are from IMLS AAMS. For more information about the IMLS Grants to States Program visit: https://www.imls.gov/grants/grants-states. The statutory "maintenance of effort" requirement helps ensure that federal support results in an increased level of library services within the state and that federal dollars do not replace state support over time. Data described in "Grants to States Project Objectives" and "Grants to States Project Awards by Grantee Library Type" charts were reported by states/territories in the SPR system. The majority of states reported this data through the online SPR system beginning in FY 2014; 17 states reported FY 2013 data through this system during its piloting phase. Michigan participated in the piloting of the SPR in FY 2013. Focal areas are associated with project goals. Definitions of SPR Focal Areas are:
 - Institutional Capacity: Add, improve or update a library function or operation in order to further its effectiveness.
 - Information Access: Improve users' access to information.
 - Lifelong Learning: Improve users' knowledge or abilities beyond basic access to information.
 - Human Services: Improve users' ability to apply information that furthers their personal, family or household circumstances.
 - Employment and Economic Development: Improve users' ability to apply information that furthers the status of their jobs and/or businesses.
 - Civic Engagement: Improve users' ability to engage in their communities.
- 3. Competitive Awards to Museums and Libraries: Data are from IMLS AAMS, for more information visit: https://www.imls.gov/grants. For more information on National Medal for Museum and Library Service, see https://www.imls.gov/issues/national-initiatives/national-museum-and-library-service.
- 4. All Organizations Receiving Competitive Awards: Data are from IMLS AAMS, for more information about competitive awards visit: https://www.imls.gov/grants.
- Other Museum-Related Programs: Data are from reports to IMLS from the operators of the CAP and MAP programs. For more information on the MAP program visit: https://www.imls.gov/grants/available/museum-assessment-program-map. For more information on the CAP program visit: https://www.imls.gov/grants/available/collections-assessment-program-cap.
- 6. **Map data**: "Public Library Outlet" locations are from the FY 2014 Public Libraries Survey (PLS). "Libraries & Museums Receiving Awards or Support, FY 2011 FY 2016" are from IMLS AAMS. Data on "LSTA Grants to States" are from SPR.

Data Tables

Grants to States Awards (LSTA): FY 2011-2016

FY 2011	FY 2012	FY 2013	FY 2014	FY 2015	FY 2016
\$4.68 million	\$4.50 million	\$4.25 million	\$4.33 million	\$4.35 million	\$4.39 million

Grants to States Project Award Objectives: FY 2013-2015

Percentage of projects that include the selected focus area (categories are not mutually exclusive and may sum to greater than 100%)

Human	Economic	Civic	Institutional	Information	Lifelong
Services	Development	Engagement	Capacity	Access	Learning
3%	8%	8%	36%	15%	29%

Grants to States Project Awards by Grantee Library Type: FY 2011-2015 Percentage of projects that are administered at the selected library type

Public		Special	Academic	School	Other
Library	SLAA	Library	Library	Library	Library
0%	89%	0%	0%	0%	11%

Geographic Distribution of IMLS Funds in Michigan Number of public library outlets

Public Library Outlets Count	653

Number of counties receiving LSTA Grants to States resources

Up to \$50,000	59
\$50,001 - \$100,000	12
\$100,001 - \$250,000	7
Over \$250,000	5

Number of recipients of library and museum awards or support

A=0.004 A400.000
\$50,001 - \$100,000
\$100,001 - \$250,000
Over \$250,000